



Food Processing 7" x 8' Linear Vaportight LED Luminaire for Surface or Pendant Mounting

KURTZON
SPECIFICATION GRADE LIGHTING
ILLUMINATING YOUR WORLD

- NSF2 Listed for Non-Food, Splash, and Food Zone **Non-Contact**
- IP65 / IP66 / IP67
- 1500 PSI hosedown
- **UL 1598 Wet Location**
- Marine grade 316 stainless steel latches & Mounting brackets
- Nema4X
- UL 5VA Rated (will not melt or burn)
- Polycarbonate Lens: Clear / Frosted
- B.A.A. & B.A.B.A Compliant & Made in the USA by a Family Owned US Corporation























DISCLAIMER: Although KURTZON has prepared the information contained in this document with all due care, KURTZON does not warrant or represent that the information is free from errors or omission. Whilst the information is considered to be true and correct at the date of publication, changes in circumstances after the time of publication may impact on the accuracy of the information. The information may change without notice and KURTZON is not in any way liable for the accuracy of the properties or girted and stored or in any way listenged or used. of any information printed and stored or in any way interpreted or used.

ORDERING GUIDE Lumen Package CCT/CRI Voltage Controls Mounting (Not Required) Sensors (Not Required) Options FP-SEG-780 CCT/CRI Series Lumen Package Optics Voltage Controls Mounting (Not Required) Options **DIM1** 0-10V 1% 1LO 1 Row of Low Flux LED's 83 CRI: CP Clear Polycarbonate UNV (120-277 Vac) CMH Chain Mtg Hooks OCC MW Microwave Occ Sensor (Internal 32' MAX) FP-SEG-780 PxW * Program to Specified Wattage (Replace X with Watts) **2LO** 2 Rows of Low Flux LED's **830** 3000K FP Frost Polycarbonate MB45 45° Mtg Bracket OCC HB Highbay Occ Sensor (End Mount 20'-40') PxL * Program to Specified Lumens (Replace X with Lumens) 2HI 2 Rows of High Flux LED's **835** 3500k DALI DALI 1% OCC LB Lowbay Occ Sensor (End Mount 8'-10') 10KV 10kV Surge Protection (one per specified circuit) DL/OCC HB Daylight & Highbay Occ Sensor (End Mount 40' MAX) 3WP 3 Wire Cord W/Plug must provide specs. **840** 4000K LUTRON (Specify Type) **850** 5000K 2/ED 2 Circuits DL/OCC LB Daylight & Lowbay Occ Sensor (End Mount 8' MAX) WHIP Flex whip installed must provide specs **D20FF** 0-10V 1% Dim To Off OTHERS Must Specify EM10 10W Integral Emergency Driver (Specify Voltage & Switching) 90+ CRI: OTHER (Must Specify) FF Fuse & Fuse Holder (One per Specified Circuit) 935 3500K 940 4000K **950** 5000K

Ordering Notes, If Applicable



Food Processing 7" x 8' Linear Vaportight LED Luminaire for Surface or Pendant Mounting

SPECIFICATIONS

HOUSING: Injection molded, .125" thick Hole Free White Fiberglass body with a 5VA Flame Rating

OPTICS: Injection molded Heavy gauge smooth or ribbed polycarbonate material available Clear or frosted.

REFLECTOR: Standard (92%) High Reflectance white 22 gauge metal. Formed wiring cover for rigidity. Removable without tools or screws.

GASKETS: One piece urethane extruded foam with smooth surface.

LATCHES: Fourteen (14) 316 Stainless Steel over-center latches secure lens to housing.

MOUNTING: Provided with (2) mounting brackets for suspending (cables by others). See mounting options for other configurations.

LEDS: Commercially available in a wide variety of Color Temperature (CCT), FLUX, and CRI. Highly efficient and consistent color maintained to 3 SDMC for color critical applications. B50/L70 and compliant with Zhaga recognized hole patterns. Consult factory for LED options or configurations not listed below.

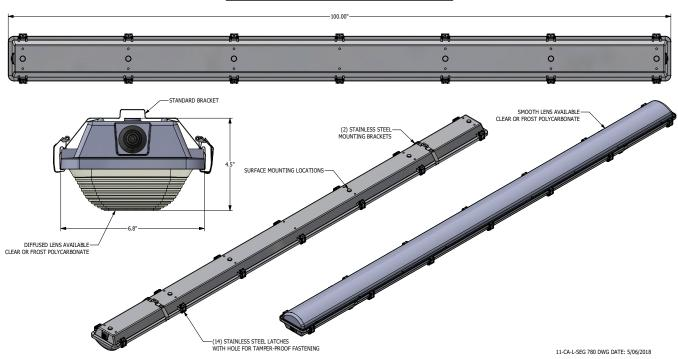
DRIVERS: Standard Universal Voltage Class 2 drivers are 0-10v Dimmable to 1%. They come with at least 2.5Kv surge protection, have less than 10% THD at max load, Ballast Factor Greater than .95 and are programmable to match specific lumen or wattage requirements. Drivers with higher input voltage ratings are available, consult factory for driver specifications.

INSTALLATION: Suitable for surface or suspending installation onto or under covered ceilings. Two sealed 1/2 inch trade size conduit entry points located at each end. See options for pre-wired whips or cords.

LISTINGS: NSF2 Listed for Non-Food, Splash, and Food Zone Non-Contact. IP67 rated for dust and water ingress. Suitable for 1500 PSI high pressure hosedowns. UL listed per UL_1598 for wet locations. Nema 4x rated. Drivers and LEDs are covered by a 5 year warranty, the remaining fixture is covered by a 10 year warranty. This product Series is both Build America Buy America (B.A.B.A.) & Buy American Act (B.A.A.) compliant.

PRODUCT DRAWINGS

SEG 780 REFERENCE DIMENSIONS





Food Processing 7" x 8' Linear Vaportight LED Luminaire for Surface or Pendant Mounting

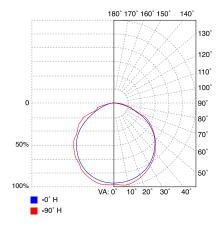
ENERGY DATA

STD SEG 780 (APROX¹ DELIVERED LUMENS)												
ENCLOSURE SIZE	LED PACKAGE	DIMMING SELECTION	CRI	CLEAR LENS				FROST LENS			AMBIENT TEMP	
				LUMENS ¹	WATTS ²	EFFICACY ³ (Lm/W)		LUMENS ¹	WATTS ²	EFFICACY ³ (Lm/W)	MINIMUM	MAXIMUM ⁴
780	1 LO	0-10V 1%	83	3,890	55	71	Γ	3,490	55	63	-20°C (-4°F)	35°C (95°F)
780	1 LO	0-10V 5%	83	3,890	55	71		3,490	55	63	-20°C (-4°F)	40°C (104°F)
780	1 LO	0-10V 1%	90+	3,750	55	68	Ī	3,370	55	61	-20°C (-4°F)	35°C (95°F)
780	1 LO	0-10V 5%	90+	3,750	55	68		3,370	55	61	-20°C (-4°F)	40°C (104°F)
780	2 LO	0-10V 1%	83	7,788	110	71	Γ	6,983	110	63	-20°C (-4°F)	35°C (95°F)
780	2 LO	0-10V 5%	83	7,788	110	142		6,983	110	127	-20°C (-4°F)	40°C (104°F)
780	2 LO	0-10V 1%	90+	7,506	110	68	Ī	6,745	110	61	-20°C (-4°F)	35°C (95°F)
780	2 LO	0-10V 5%	90+	7,506	110	136		6,745	110	123	-20°C (-4°F)	40°C (104°F)
780	2 HI	0-10V 1%	83	34,255	260	132	Γ	30,480	260	117	-20°C (-4°F)	30°C (86°F)
780	2 HI	0-10V 5%	83	34,255	260	132		30,480	260	117	-40°C (-40°F)	40°C (104°F)
780	2 HI	0-10V 1%	90+	25,700	260	99	ſ	22,868	260	88	-20°C (-4°F)	30°C (86°F)
780	2 HI	0-10V 5%	90+	25,700	260	99		22,868	260	88	-40°C (-40°F)	35°C (95°F)
780	EM10⁵	NA	NA	1000-1300	4	NA		870-1130	4	NA	0°C (32°F)	35°C (95°F)

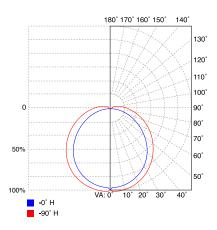
¹ DELIVERED LUMEN DATA IS EXTRAPOLATED FROM MEASURED DATA @25C WITH NO EXTRA OPTIONS. VARIANCES WILL OCCUR WHEN OPTIONS ARE CHOSEN

PHOTOMETRICS

CP Optics



FP Optics



² WATTAGE IS MEASURED WITH 4000K SELECTION @ 120vAC AND Tambient = 25C. WATTAGES MAY VARY WITH ALTERNATE CONFIGURATIONS

³ EFFICACY CALCULATED USING 4000K CCT DATA.

⁴ TEMP RATING MAY VARY WITH SPECIFIED DRIVERS OR ANY NON STANDARD SELECTION

⁹⁰ MINUTE 10W EMERGENCY DRIVER; LUMENS CALCULATED BASED ON FIXTURE EFFICACY. (EX: 10W x 100Lm/W = 1000Lm Delivered)



Food Processing 7" x 8' Linear Vaportight LED Luminaire for Surface or Pendant Mounting

MOUNTING OPTIONS

